

# UNIVERSITY of DUBUQUE





# **Babka Theater**

# **Technical Information**

### HERITAGE CENTER STAFF

Victoria Molle Co-Director of Heritage Center / Audience Services

Office – 563-589-3432 E-Mail: <u>VMolle@dbq.edu</u>

Randy Schultz Co-Director of Heritage Center / Production

Office - 563-589-3580 Cell - 262-224-2975

E-Mail: RSchultz@dbq.edu

**Connor Manning** Technical Director

Office - 563-589-3324 Cell – 563-564-2214

E-Mail: <a href="mailto:CManning@dbq.edu">CManning@dbq.edu</a>

Noah Bullock Coordinator of Bisignano Art Gallery / Social Media / Promotions

Office – 563-589-3648 E-Mail: nbullock@dbq.edu

### **LOCATION**

University address: 2000 University Ave.

Dubuque, IA 52001

Heritage Center address: 2255 Bennett St.

Dubuque, IA 52001

### **BUILDING ACCESS / LOADING DOCK**

Building Main Entrance is located off of Bennett Street.

Loading dock / stage door are on the West side of the building off of McCormick Street.

For GPS directions to loading dock use address of house across the street – 877 McCormick Street The loading dock leveler is adjustable from 3 feet to 5 feet.

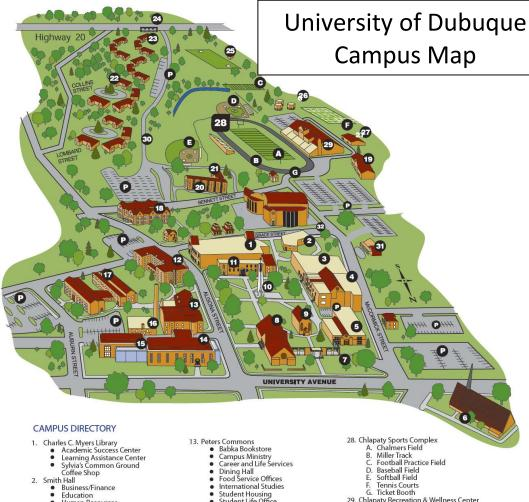
10' x 10' Garage Door

Shore Power – 50 Amp

Typically, vehicles are not allowed to remain in the loading dock area once unloaded, there is parking available in University lots or on street parking.







- Unite Shop

  2. Smith Hall

  Business/Finance

  Education

  Human Resources

  Physical Education/HWR

  Safety/Security

  3. Stoltz Sports Center

  Athletic Administrative Offices

  Jon Davison Court

  Physical Education Offices

  4. McCormick Gymnasium

  5. Jackaline Baldwin Dunlap Technology Center

  CGIM

  CIS

  6. Westminter Prophyticals Class 4

- CIS
   Westminster Presbyterian Church
   Steffens Colonnade
   Blades Hall
   Alumni Hall
   William C. Laube Memorial Bell Tower
   Academic Affairs Office
   Advancement Offices
   Alumni Relations
   Campus Post Office
   English
   History
   Political Science
   Print Room/Mailroom
   Speech Communication
   UD for Kids
- 12. Severance Hall

  Aviation

  Philosophy

  - Philosophy Psychology Religion Seminary Admission Seminary Dean's Office Seminary Faculty and Staff Offices Sociology/Criminal Justice

- International Studies
  Student Housing
  Student Life Office
  Student Uffice
  Student Uffices
  Student Union/Underground
  Student Union/Underground
  Athematics
  Nursing
  Student Union/Underground

- Nursing
  Sciences
  Scie
- - Registrar Student Accounts
- Student Accounts
   Student Financial Planning
   Wendt Center
   University Relations

  19. Mercer Birmingham Building
- 19. Mercer Birmingham Building
  (ROTC and Athletic Coaches' Offices)
  20. Cassat Residence Hall
  21. Donnell Residence Hall
  22. Seminary Village
  23. University Park Village
  24. Conlon Colonnade
  25. Oyen Soccer Field and Press Box
  26. Potterveld Apartments
  27. Maintenance/Custodial Offices

- Chlapaty Recreation & Wellness Center University Parkway
- 30. University Parkway 31. University Daycare 32. Heritage Center
- - Aitchison/Welch Rehearsal Room
     Babka Theatre
     Campus Post Office
     Charles and Elizabeth Bisignano Gallery

  - DB&T Fine and Performing Arts Suite
  - DBM Fine and Performing AIL Farber Box Office John and Alice Butler Hall Linda Chlapaty Music Education Center Sparty's Convenience Store Straatmeyer Rehearsal Room Susan Magill Smith Suite

  - Student Activities International Students
- International Students
   Multicultural Services
  P. Parking Areas
  Visitor parking is available in the lot next
  to McCormick Street, by the football
  field, and across from Severance Hall.
  Before parking in these areas, visitors
  must obtain a parking permit from the
  Security Office.

### **SEATING**

#### Main level

Main floor can be configured in multiple layouts to accommodate different events. Multiple level seating can be accomplished using the Staging Concepts seating decking. 200 – Padded folding chairs available for audience seating.

### Gallery / Balcony Level

Gallery / Balcony level can accommodate up to 50 seats.

### **STAGING**

There is no permanent stage.

If a stage is required one can be set up in various configurations.

### **STAGE / ROOM FLOOR**

The room floor is rubber sleeper sprung covered with Masonite topped plywood painted satin black. Penetrations are not allowed in any locations.

### **STAGE DIMENSIONS**

Dimension	Distance Imperial
South Wall to North Wall	58'-3"
East Wall to West Wall	50'-0"
South Curtain to North Curtain (Under Gallery)	50'-11"
East Curtain to West Curtain (Under Gallery)	43'-8"
South Gallery to North Gallery	44'-4"
East Gallery to West Gallery	38'-0"
Floor to Catwalk	23'-4"
Floor to Electric Trim	24'-9"
Floor to Gallery	12'-3"

### **SOFT GOODS**

Drape	Quantity	Material	Color	Finished Size Wide x Tall	Fullness	Top Finish	Bottom Finish
Legs	26	Plateau IFR Velour	Black	6'-0" x 10'-0"	50%	Webbing, track rollers, 12" on center	Pocket & chain
Cyclorama	1	Muslin / Seamless	White	37'-6" x 22'- 6"	Flat	Webbing, grommets & ties; 12" on center	Pipe Pocket

### **HOUSE ACOUSTIC TREATMENTS**

Curtains located under Gallery can be used to help adjust the acoustics in the room.

### **LINESET SCHEDULE**

Lineset	Suspension	House Rep Purpose	Show Purpose	Distance from South Wall	Batten Length	Notes
	¥				*	
1	Fixed Pipe	Electric		6'-2"	40' – 2"	
2A	Fixed Pipe	Electric		11'-0"	40' - 2"	
2B	Fixed Pipe	Electric		16'-1"	40' - 2"	
3A	Fixed Pipe	Electric		20'-6"	40' - 2"	
3B	Fixed Pipe	Electric		25′-7″	40' - 2"	
4A	Fixed Pipe	Electric		30'-0"	40' - 2"	
4B	Fixed Pipe	Electric		35'-1"	40' - 2"	
5A	Fixed Pipe	Electric		39'-6"	40' - 2"	·
5B	Fixed Pipe	Electric		44'-7"	40' – 2"	·
6	Fixed Pipe	Electric		49'-0"	40' - 2"	

### **ELECTRICAL**

### **Company Switches**

Location	Description	Rating	Output
Storage Room	LEX - Power Gate	400 Amp, 3 Phase, 208Y/120 VAC	16 series Cam-type receptacle and lug
Storage Room	LEX - Power Gate	200 Amp, 3 Phase, 208Y/120 VAC	16 series Cam-type receptacle and lug
1	Lex Power Pagoda	100 Amp	(15) 5-20 Duplex Recipticles
3	Lex 5-Wire #2	100 Amp – 50' with Camlock Ends	

### **Electrical Distribution**

All circuits are 120VAC, 20A or 208Y/120VAC 20A Dimmable 120v = Stage Pin connectors Switched 120v = Edison, NEMA 5-15 straight Switched 208v= L6-20 Connectors

### **LIGHTING**

### **Dimming and control**

The lighting control system is an ETC Gio\*\*\* or ETC Ion w/2 x 20 fader wing\*\*\*

3 - ETC Sensor 3 dimmer racks.

6 - Net3 ACN Gateway

ETC Paradigm Architectural/House Lighting System

IPads for Remote Focus Unit

### **House Lighting**

Full house light control can be accessed by the console or remote panels. Limited house lighting control can be accessed by button panels located by the entrances. These can be locked out during performances. ETC Par 575W instruments.

### **Work Lighting**

Work lighting can be accessed through the stage managers rack, console or remote panels.

#### Instruments\*\*\*

### **Follow Spot**

132 ETC Source 4 ERS Bodies, 750w

2 - Lycian 1275, 1200w

20 - 50° Lens Tube

41 - 36° Lens Tube

40 - 26° Lens Tube

20 - 19° Lens Tube

14 - 14° Lens Tube

20 - 10° Lens Tube

99 - ETC Source 4 PAR, 750w (4 lenses available)

6 - Altman 3 Cell Cyc Lights

15 - Chauvet Rogue R2X Wash - RGBW LED

\*\*\* Items shared between Butler Hall and Babka Theater

### Miscellaneous Accessories\*\*\*

36 - "B" size Gobo holders (Source Four)

27 - "A" size Gobo holders (Source Four)

4 – "B" size Glass Gobo holders (Source Four)

16 - Female Edison to Male Stage Pin

6 - Male Edison to Female Stage Pin

22 - Two-Fers - Stage Pin

Multiple lengths of Cable - Stage Pin

8 – 13' Booms (Side Arms available)

11 - Top Hats 6.25"

8 - Top Hats 7.5"

8 – Iris Units for Source Four Ellipsoidals

6 - Color Extenders 7.5"

3 - Barn Doors for ETC PAR

### **Theater Electrical Distribution**/Lighting Positions

Location	Dimmer Circuits		Switched 120v		Switched 208v	
Location	Quantity	Circuits	Quantity	Circuits	Quantity	Circuits
Catwalk 1	11	37 – 45			3	521* - 522
Catwark 1	3	30 – 31			J	519
Catwalk 2A	24	46 – 69			1	525*
Catwalk 2B	24	70 - 93			1	524*
Catwalk 3A	24	94 – 117			1	524*
Catwalk 3B	24	118 – 141			1	526*
Catwalk 4A	24	142 – 165			1	527*
Catwalk 4B	24	166 – 189			1	528*
Catwalk 5A	24	190 – 213			1	
Catwalk 5B	24	214 – 237			1	530*
	24	238 – 246				531* - 532
Catwalk 6	2	25 – 26			3	517
	2	35 - 36				317
West Catwalk	3	32 - 34			2	520
West Catwalk – Socapex**	6	253-258			1	533*
East Catwalk	3	27 - 29			2	518
East Catwalk – Socapex**	6	247-252			1	533*
Main Floor - North	6	19 - 24			1	516*
Main Floor – East	6	7 – 12			1	514*
Main Floor – South	6	1-6			1	513*
Main Floor - West	6	13 - 18			1	515*

<sup>\*</sup>Doubled

<sup>\*\*</sup> Socapex Breakouts are not available (future equipment)

## **Electrical Distribution - ETC Connector Strips**

All circuits are 120VAC, 20A or 208Y/120VAC 20A Dimmable 120v = Stage Pin connectors Switched 208v= L6-20P Twistlock Connectors

# **AUDIO**

### **Front of House**

Location of Equipment	Manufacturer	Model	Description	Inventory	Notes
	-	-	-	-	
FOH					
	Berhringer	x32	Mixer	1	

# Front of House PA, Power, & Speaker Processing

Location of Equipment	Manufacturer	Model	Description	Inventory	Notes
Speakers					
	EAW	AX396		4	Location can be flexible in room
Amplifiers					
	QSC	CMX2000V	2 Outputs Each	2	Mains

# **Monitor System - 4 Total Mixes Available**

Type of Equipment	Manufacturer	Model	Notes	Inventory
Amplifiers				
Portable***	QSC	RMX2450	2 Amps with 2 Channels Each	4 Mixes
Stage Monitor	`S***			
	EAW	VRM12	12" Monitor	4
	Yamaha	CM15V	15" Monitor	10
	Yamaha	CM12V	12" Monitor	2

# Microphone/DI/Misc.

Qty	Manufacturer	Model	Notes
9	Shure	ULXD4-H50 534-538 MHz	Wireless Receiver
9	Shure	ULXD1	Body Pack Transmitter
9	Shure	ULXD2/58	Hand Held Transmitter
3	Shure	ULXP4-G3 470-506 MHz	Wireless Receiver
3	Shure	ULX	Body Pack Transmitter
3	Shure	ULX2/58	Hand Held Transmitter
2	Shure	WL184	Lavaliere Mic
10	Countryman	E6	Headset Mic
6	Shure	WCB6	Micro-Lavalier Mic
1	Shure	WB98H/C	Instrument Clip on, TA4F
1	Shure	WBH54T	Headworn Mic, TA4F
4	Shure	WA302	Instrument Cable, TA4F
7	Shure	SM58	
1	Shure	Beta 58A	
4	Shure	SM57	
1	Shure	87C (Capsule Only)	
2	Shure	Beta 57A	
6	Shure	SM81	Cardioid Condenser
1	Shure	Beta 52A	Kick Drum Mic
2	Shure	Beta 91A	Condenser Mic
7	Sennheiser	E604	Drum Mics
1	Shure	PGA 98H	Instrument Mic
3	Audio Technica	Pro 37	Cardioid Condenser
4	Audix	M1255B	Condenser – Choir Mic
7	Audio Technica	Pro 45	Condenser – Choir Mic
3	Countryman	Isomax 2-H	Hypercardiod Hanging Mic
1	Rode	NT4	
2	Rode	NT1	
4	Crown	PCC 160	Floor Mic
2	Whirlwind	PCDI	Stereo DI - Passive
6	Whirlwind	Director	DI Box – Passive
1	Whirlwind	Director 2	Dual DI box - Passive
4	Radial	PROD2	Stereo DI -Passive
1	Behringer	Ultra DI	DI Box - Active
2	ProCo	AV1A	AV DI Box - Passive

<sup>\*\*\*</sup> Items shared between Butler Hall and Babka Theater

# **Snakes / Cables**

Model	Notes	Inventory
	1	
Split Spake	48 Channels w/10 Poturns	1
<u>'</u>		1
	` '	2
	` '	1
Stagemaster – 100'	16 Sends – XLRF (Box) to Fan XLRM 4 Returns – XLRM (Box) to Fan ¼"	2
5'-0" XLRF - XLRM	Mic Cable	5
10'-0" XLRF - XLRM	Mic Cable	12
15'-0" XLRF - XLRM	Mic Cable	17
25'-0" XLRF - XLRM	Mic Cable	19
50'-0" XLRF - XLRM	Mic Cable	29
100'-0" XLRF - XLRM	Mic Cable	2
10'- 0" Speakon - Speakon	Monitor Cable	4
15' 0" Speakon - Speakon	Monitor Cable	8
25'- 0" Speakon - Speakon	Monitor Cable	8
50'- 0" Speakon - Speakon	Monitor Cable	10
	Split Snake Mini 12 – 50' Mini 6 – 50' 16 Channel Box -100' Stagemaster – 100'  5'-0" XLRF - XLRM 10'-0" XLRF - XLRM 25'-0" XLRF - XLRM 25'-0" XLRF - XLRM 100'-0" XLRF - XLRM 100'-0" XLRF - Speakon 15' 0" Speakon - Speakon 25'-0" Speakon - Speakon	Split Snake 48 Channels w/10 Returns  Mini 12 – 50' 12 Sends – XLRF (Box) to Fan XLRM  Mini 6 – 50' 6 Sends – XLRF (Box) to Fan XLRM  16 Channel Box -100' 16 Sends – XLRF (Box) to Fan XLRM  Stagemaster – 100' 16 Sends – XLRF (Box) to Fan XLRM  4 Returns – XLRM (Box) to Fan XLRM  4 Returns – XLRM (Box) to Fan ¼"  5'-0" XLRF - XLRM Mic Cable  10'-0" XLRF - XLRM Mic Cable  25'-0" XLRF - XLRM Mic Cable  50'-0" XLRF - XLRM Mic Cable  100'-0" Speakon - Speakon Monitor Cable  25'-0" Speakon - Speakon Monitor Cable  25'-0" Speakon - Speakon Monitor Cable

<sup>\*\*\*</sup>Items shared between Butler Hall and Babka Theater

# **Audio Input/Output Locations**

Location	Mic Lines	Tie Lines	Speaker Lines	Ethernet	Video	Intercom
Catwalk 1	41 - 42	41 -42	17 - 18	17 - 18	15 -16	ABCD
Catwalk 2A	39 - 40	39 - 40	15 - 16	19 - 22	13 -14	ABCD
Catwalk 3A	43 - 44	43 - 44	19 - 20	19 - 22	17 - 26	ABCD
Catwalk 4A	37 - 38	37 - 38	13 - 14	13 - 14	11 - 12	ABCD
Catwalk 5A	35 - 36	35 - 36	11 - 12	11 - 12	9 - 10	ABCD
Catwalk 6	33 - 34	33 - 34	9 - 10	9 - 10	7 - 8	ABCD
Main Floor - North	1 - 16	17 - 24	1 - 4	1 - 4	1 - 2	ABCD
Main Floor - East	25 - 32	29 - 32	7 - 8	7 - 8	5 - 6	ABCD
Main Floor - South		9 - 16		27 - 30	32 - 36	ABCD
Maili Floor - South					37 - 40	ABCD
Main Floor - West	17 - 24	25 - 28	5 - 6	5 - 6	3 - 4	ABCD
Entrance Hall - South		45 - 46			45 - 46	ABCD
Control Room		1-8		23 - 26	27 - 31	ABCD
					41 - 44	ABCD

# **Intercom/ Paging System**

## Components\*\*\*

Type of Equipment	Manufacturer	Model	Notes	Inventory
Main Station	Clear-Com	MS704	1 main station is portable	2
Remote Station	Clear-Com	RM704		2
Wired Belt Pack	Clear-Com	RS601		8
Double Muff Headset	Clear-Com	CC-60		2
Single Muff Headset	Clear-Com	CC-95		6
Gooseneck Mic	Clear-Com	GN18	For paging system	2
Handset	Clear-Com	HS-6		4
Wireless Base Station	Clear-com	HME DX210		1
Wireless Beltback	Clear-Com	BP210		4
Headset	Clear-Com	CC-15-MD4		4

Wired system works with wireless system.

# **Paging System\*\*\***

Integrated into the intercom system is the paging system. There is a monitor to each location, and each location has an independent volume control. The page mic is located stage right on the stage managers rack or in the control booth. The page mic will override the independent volume control in each room, but not the master switch.

# Paging / Program Locations\*\*\*

Technical Production	Office Green Room	Butler Control Booth
Large Dressing Room	Dimmer Room	Corridor
Small Dressing Room	Instrument Storage	Costume Shop
Makeup Room	Follow Spot Booth	Black Box Control Room
Costume Shop	Stage Equipment Storage	Black Box Dimmer Room
Scene Shop	Loading Dock	Black Box Amp Room

### **Assisted Listening System**

House management maintains control of ALD receivers and distributes them upon request.

Type of Equipment	Manufacturer	Model	Notes	Main Hall Inventory
	-			
Assisted Listening				
	Listen	LT-800-072	Transmitter	1
	Listen	LT-300-072	Receiver***	35
	Listen	LA-164	Ear Piece***	35
	Listen	LA-166	Neck Loop***	9

<sup>\*\*\*</sup> Items shared between Butler Hall and Babka Theater

### **MISCELLANEOUS**

#### **Pianos**

- 1 Steinway & Sons Concert Grand Model D 9'-0"
- 1 Steinway & Sons Grand Model S 5'-1"
- 1 Yamaha C3 Grand 6'-1"
- 1 Yamaha GC1 Grand 5'-3"
- 1 Yamaha U1-Silent Upright
- 1 Yamaha P-125 Keyboard

### Chairs / Music Stands\*\*\*

- 97 Wenger musician's chairs
- 50 Manhasset music stands
- 10 Music Stand lights

### Staging\*\*\*

8 – 4'x8' Staging Concepts Stage Decks (Black Finish)

60 - 3'-6' Staging Concepts Stage Decks (Black Finish)

15 – "Pie" pieces (different sizes)

44 - 8" Legs

72 - 14" Legs

44 - 16" Legs

44 - 24" Legs

72 - 28" Legs

(4 legs needed for each deck)

#### Other\*\*\*

6 – 30" Wood Backless Stools (Black)

5 – 30" Wood Backless Stools (Natural)

4 – 30" x 96" Plastic Prop Tables (More available upon request)

21 - 2 Channel Cable Ramps 40" x 10"

### Skirting for Staging\*\*\*

6 - 8" Tall x 8' Long

8 - 16" Tall x 8' Long

4 - 24" Tall x 8' Long

1 – Clearsonic 5 Section Drum Shield 24" x 66"

1 - Blizzard Atmosfear Tour HZ Hazer

1 – 20" Mirror ball with 3 RPM motor

2 – Blizzard Showblind Strobe Lights

# **BACKSTAGE**

## **Dressing Rooms\*\*\***

- 2 dressing rooms with counters, mirrors, toilets, sinks and showers
- 1 Makeup room located between the dressing rooms equipped with counters, mirrors, outlets, sinks, and mirror lights

### Laundry\*\*\*

- 1 Jiffy Steamer J-4000
- 2 Iron
- 2 Ironing Board

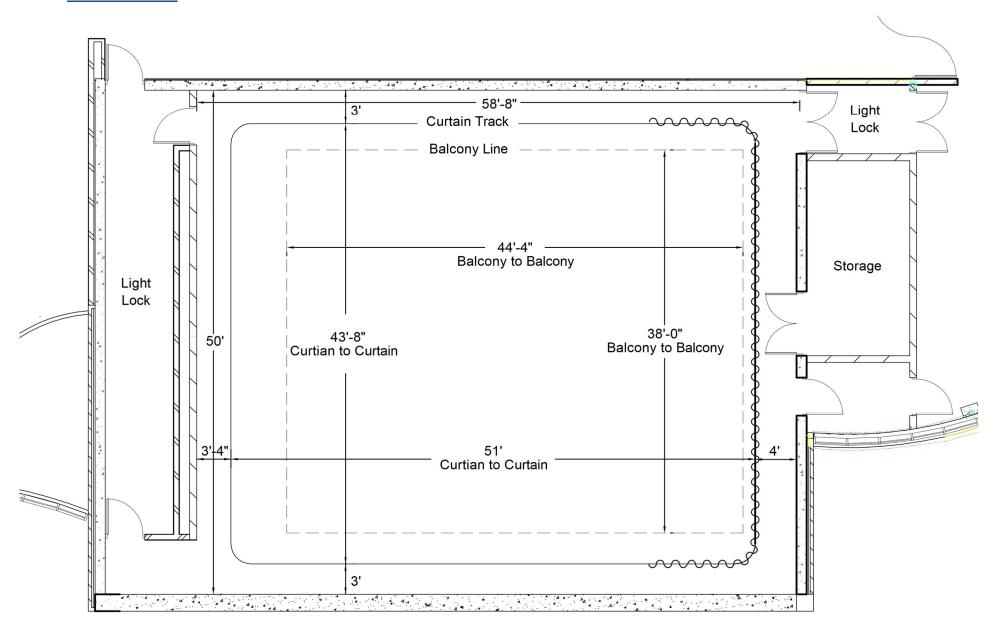
Washer and Dryer needs can be accommodated on campus with advance notice

### **Green Room\*\*\***

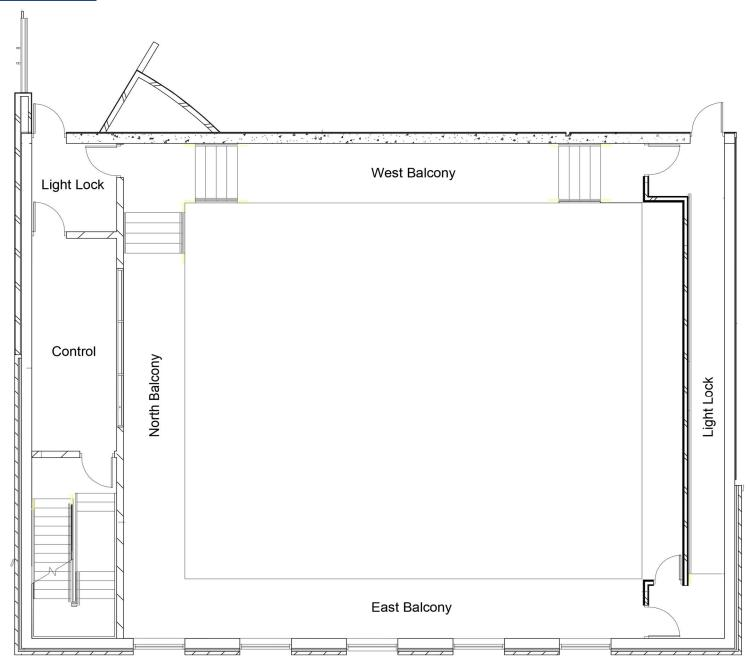
The Green Room is an open lounge located between the Babka Theatre and Butler Hall backstage.

\*\*\* Items shared between Butler Hall and Babka Theater

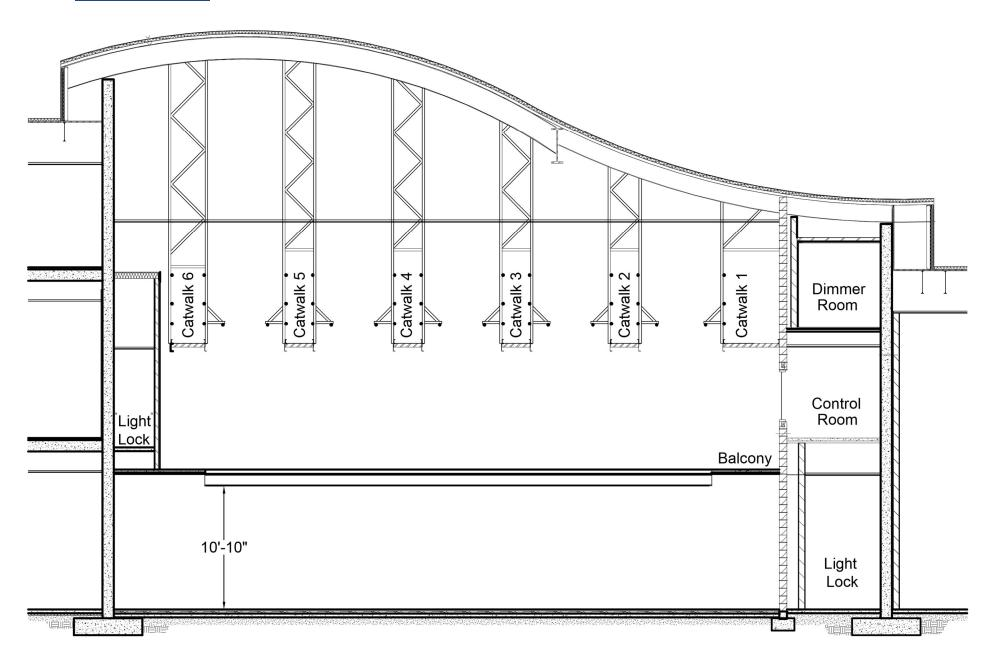
## **MAIN FLOOR**



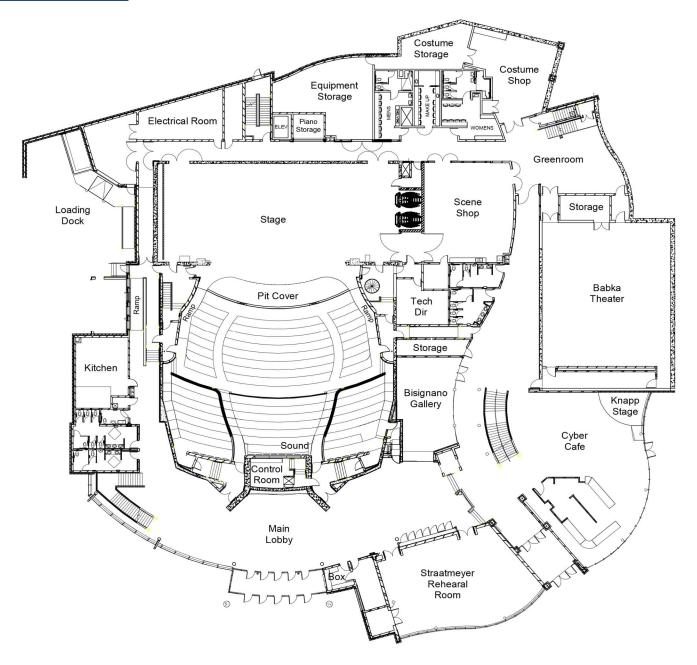
# **BALCONY LEVEL**




# **CROSS SECTION**



### **FIRST FLOOR LAYOUT**





## Hotels (in alphabetical order, no recommendation implied)

Best Western Plus Dubuque Hotel & Conference Center 3100 Dodge St, Dubuque, IA	(563) 557-8000
Country Inn & Suites By Carlson Dubuque, IA 1315 Associates Dr, Dubuque, IA	(563) 583-2500
Days Inn Dubuque 1111 Dodge St, Dubuque, IA	(563) 583-3297
Grand Harbor Resort & Waterpark 350 Bell St, Dubuque, IA	(563) 690-4000
Hampton Inn Dubuque 3434 Dodge St, Dubuque, IA	(563) 690-2005
Hilton Garden Inn Dubuque Downtown 1801 Greyhound Park Rd, Dubuque, IA	(563) 585-5200
Holiday Inn Dubuque 450 Main Street Dubuque, IA 52001	(563) 556-2000
Hotel Julien Dubuque 200 Main St, Dubuque, IA	(563) 556-4200
Redstone Inn & Suites 504 Bluff St, Dubuque, IA	(563) 582-1894
Super 8 Dubuque/Galena Area 2730 Dodge St, Dubuque, IA	(563) 582-8898

# Medical (in alphabetical order, no recommendation implied)

<u>Finley Hospital</u> 4 Miles	(563) 582-1881
350 N Grandview Ave, Dubuque, IA	

Mercy Hospital - 1.3 Miles (563) 589-8000

250 Mercy Dr, Dubuque, IA

# Taxi (in alphabetical order, no recommendation implied)

#1 Green Cab	(563) 495-4444
A1 Taxi & Delivery Premier Services	(563) 582-1818
A Classy Taxi	(563) 495-7222
C M Cab Co	(563) 556-1303
E & R Taxi	(563) 564-9938
E-Z Taxi Service of Dubuque	(563) 582-3999
Starlight Mini Bus & Limousine	(563) 552-2028
Starlight Cab Co	(563) 556-6666

# **Laundry/Drycleaners**

Courtesy Cleaners 535 Hill St, Dubuque, IA	(563) 583-5332
Courtesy Cleaners 3398 Kennedy Cir, Dubuque, IA	(563) 583-3999
Premier Linen & Uniform 461 W 9th St, Dubuque, IA	(563) 583-9153